
With Special Emphasis On Defaecography: A Comprehensive Guide to Diagnose and Treat Anorectal Dysfunction

Defecography, also known as dynamic defecation proctography, is a specialized radiographic examination that offers a unique window into the complex process of defecation. It involves capturing a series of X-ray images as the patient simulates bowel movements, allowing healthcare professionals to assess the function and anatomy of the pelvic floor muscles, rectum, and anus.



Investigation of Anorectal Functional Disorders: With Special Emphasis on Defaecography by Edward C. Benzel

★★★★ 5 out of 5

Language : English

File size : 18271 KB

Text-to-Speech : Enabled

Screen Reader : Supported

Enhanced typesetting : Enabled

Print length : 310 pages



This comprehensive guide delves into the world of defecography, providing an in-depth understanding of its clinical applications, advantages, and limitations. By integrating the latest advancements and clinical practices, it empowers healthcare professionals with the knowledge and skills necessary to diagnose and manage anorectal dysfunction effectively.

Chapter 1: Anorectal Dysfunction and Defecography

This chapter sets the stage by exploring the prevalence and impact of anorectal dysfunction, which encompasses a wide range of conditions affecting the pelvic floor muscles, rectum, and anus. It highlights the importance of accurate diagnosis and discusses the role of defecography in identifying the underlying causes of symptoms such as constipation, fecal incontinence, and pelvic pain.

Essential anatomical and physiological concepts are introduced, providing a foundation for understanding the complex interplay of muscles and nerves involved in defecation. The chapter concludes by guiding readers through the preparation and procedure of defecography, ensuring optimal image quality and patient comfort.

Chapter 2: Interpretation of Defecograms

Chapter 2 focuses on the art of interpreting defecograms, providing a systematic approach to analyzing the wealth of information they contain. It begins by describing normal defecatory dynamics, establishing a benchmark for comparison. Readers will learn to identify and differentiate various abnormalities, including rectoceles, prolapses, and intussusceptions, that can contribute to anorectal dysfunction.

Detailed anatomical landmarks and measurement techniques are presented, enabling accurate assessment of pelvic floor muscle function and defecatory mechanics. The chapter emphasizes the importance of correlating defecographic findings with clinical symptoms and other diagnostic modalities to arrive at a comprehensive diagnosis.

Chapter 3: Clinical Applications of Defecography

This chapter explores the diverse clinical applications of defecography in managing a wide spectrum of anorectal disFree Downloads. It begins by discussing the role of defecography in evaluating constipation, identifying underlying causes such as pelvic floor dyssynergia and outlet obstruction.

The chapter then delves into the assessment of fecal incontinence, highlighting the ability of defecography to visualize structural defects and dynamic abnormalities contributing to involuntary stool loss. It also examines the use of defecography in evaluating pelvic organ prolapse, providing insights into the severity and type of prolapse, guiding surgical planning, and monitoring treatment outcomes.


Chapter 4: Advanced Techniques and Future Directions

Chapter 4 explores the frontiers of defecography, introducing advanced techniques that enhance its diagnostic capabilities and clinical utility. It discusses the integration of three-dimensional imaging, such as MRI defecography, which provides a comprehensive assessment of pelvic floor anatomy and function.

The chapter also examines the role of defecography in evaluating the dynamics of evacuation in children and the elderly, highlighting age-specific considerations and adaptations. It concludes by providing a glimpse into the future of defecography, exploring emerging technologies and research directions that promise to further revolutionize the field.

With Special Emphasis On Defaecography: A Comprehensive Guide to Diagnose and Treat Anorectal Dysfunction

is an invaluable resource for healthcare professionals seeking to enhance their understanding and clinical application of defecography. By providing a comprehensive overview of the latest advancements, interpretation techniques, and clinical applications, this guide empowers readers to confidently diagnose and manage anorectal dysfunction, improving patient outcomes and quality of life.



Investigation of Anorectal Functional Disorders: With Special Emphasis on Defaecography by Edward C. Benzel

★★★★★ 5 out of 5

Language : English

File size : 18271 KB


Text-to-Speech : Enabled

Screen Reader : Supported

Enhanced typesetting : Enabled

Print length : 310 pages





Fat Cat Stories: Level At Word Family - A Purrfect Start to Early Reading Adventures!

Introducing the 'At' Word Family with a Dash of Feline Charm Prepare your little ones for a paw-some reading experience with Fat Cat Stories: Level At...



Unveiling the Treasures of Russian Poetry: The Cambridge Introduction to Russian Poetry

Immerse yourself in the enchanting realm of Russian poetry, a literary treasure that has captivated hearts and minds for centuries. "The Cambridge to Russian...